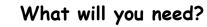


# Welcome to Class 1 EYFS Hedgehogs!

We hope that you have all had a wonderful summer break and have had lots of fun with your family. We are so excited to be working with all our new families this academic year and ensuring your child is settled, happy and motivated to learn.

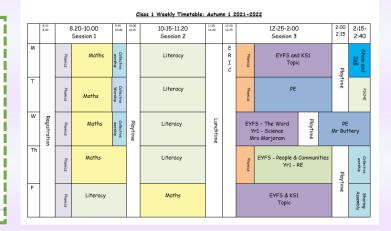
Who will be joining us? Each day, we will be joined by Mrs Watson in Class 1. Every Wednesday afternoon, Mrs Marjoram will be teaching Class 1 about Our World. Mr Buttery will be teaching PE.



- A labelled water bottle
- Indoor and outdoor labelled PE Kit for PE on a Tuesday and Wednesday. PE kits will go home each Wednesday to be washed and should be returned the following Monday.
- Wellington Boots







### How can you help at home?

- Reading- Please encourage your child to tell a story from the pictures within their reading book. This should be for no longer than 5 minutes each evening. After reading please record this in your child's planner. This could just be a well done and the page your child will be on next.
- Phonics- A phonics task will be given once a week linking to the sounds/words we are focusing on in class. You will also receive a pack to place your child's flashcards in as they receive a new set each week. Phonics homework and the flashcard pack will be given out each Friday and should be returned the following Thursday
- Homework book- Your child will be provided with a "Homework Book". This half term, there will be a grid of tasks linking to the topic "It's All in a Picture" covering a range of curricular areas. Each week, your child should try to do one task from the grid and return it to school by the following Thursday to be marked. Compulsory activities are highlighted in purple and should be handed in on the date specified.
   Numbots- Please encourage your child to go on Numbots and enjoy learning all about numbers. The children in EYFS will receive a password and this will be found in your child's planner.

## Topíc: It's All in a Picture

use for Art. We will then decorate these within school.

Fabulous Finish-Create a portrait of a family

member!

EYFS Learning Tree - Autumn 1

#### Communication, Language & Literacy

Baseline - Observations of child-initiated activity and ability

through enhanced play opportunities Meaning to Marks – paintings and pictures Rhyme – Continuing rhyming strings Speech bubble fun - What would you say? Meaning to Marks – Story – Elmer Meaning to Marks – Family photos



#### Physical Development

Baseline – Observation of child-initiated activity andability through enhanced provision playMoving and Handling – Exploring the classroomHealth & Self-Care –Independence -dressing, undressing and use of toilets

Hygiene – washing hands

Safety – around the home and school

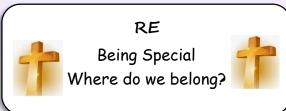
Eating – understanding and eating a range of foods

#### Understanding the World

**Baseline** – Observation of child-initiated activity and ability through enhanced provision play

 People, Culture and Communities – Our family and special places

 The Natural World – Autumn season and plants



BOOKShelf Personal, Social & Emotional Development ANGUAG Baseline - Observation of child-initiated interactions Expressive Arts & Design **Baseline** – Observation of child-initiated activity and ability through enhanced play opportunities. **Creating with Materials** – Natural picture frames in Forest Schools Being Imaginative and Expressive – Role – play Families and self portraits in different styles. Mathematics Baseline – Observation of child-initiated activity and ability through enhanced play opportunities. Number - Numbers stories - recognising numbers, counting, subitizing, estimation, more, less, adding, taking away, sharing and doubling Super Start-Smile! Bring in a large white T-Shirt we can

We will look at Number 1 and begin Number 2.